





Perfa E $1360 \updownarrow \times 500 \leftrightarrow EX$ colour: RAL 6026



TERMA | www.termaheat.com 20180720 MałkowskiPrzemysław



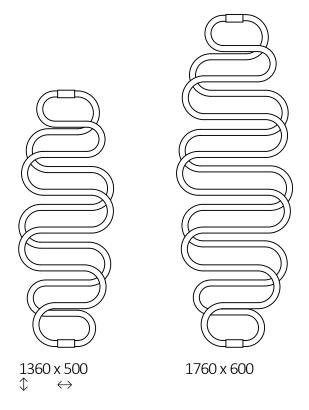


Projekt : *Terma*

Connections:



Available sizes:



Specification:

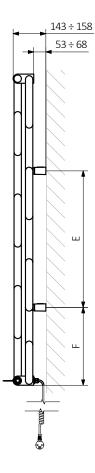
A ↓ [mm]	$B \leftrightarrow \\ \text{[mm]}$	[W	D [mm]	E [mm]	F [mm]	<u> </u>	Product code Configuration code p. 5
Paint							
1360	500	284	160	600	340	13,46	WSPER136050
1760	600	455	290	600	540	18,52	WSPER176060
Plating							
1360	500	213	160	600	340	13,17	WSPER136050
1760	600	284	290	600	540	18,09	WSPER176060

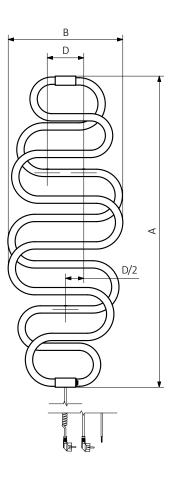




Technical drawing:

EX





 $A-Height\ B-Width\ C1-C5-Distance\ between\ pipe\ centres\ D-Horizontal\ distance\ between\ mounting\ bracket\ centres\ E-Vertical\ distance\ between\ mounting\ bracket\ F-Distance\ between\ a\ mounting\ bracket\ and\ the\ bottom\ of\ the\ radiator$

Pipe:







In the table with technical data, the last column lists product codes. When placing an order, please remember to quote the product code followed by the configuration code as shown in the diagram below:

Construction of electric heater configuration code:

WSPER136050

K916EXW

PRODUCT CODE (located in the table for the product) CONFIGURATION CODE (supplemented by hand)

Example Configuration



Epoxy primer

E – Code of epoxy primer is an extra processes.







Legend



TERMA | www.termaheat.com 20180720 MalkowskiPrzemysław page 6 of 6